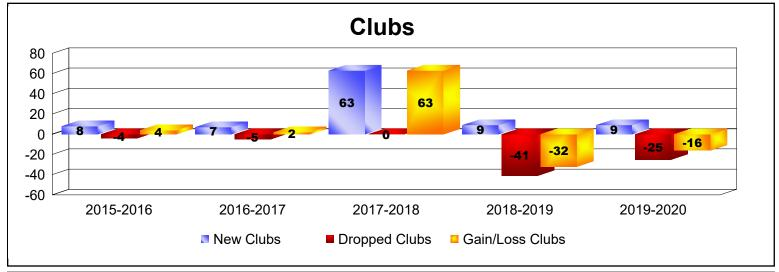
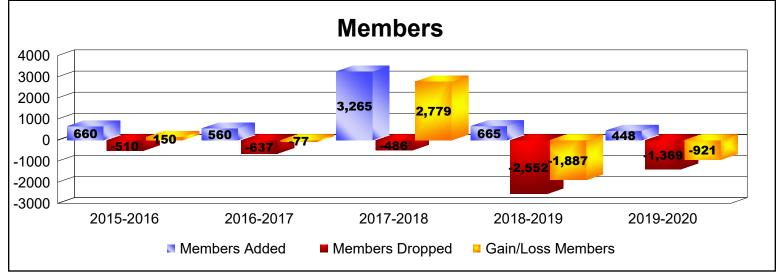
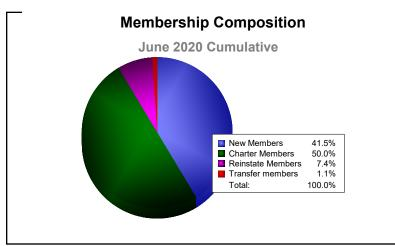
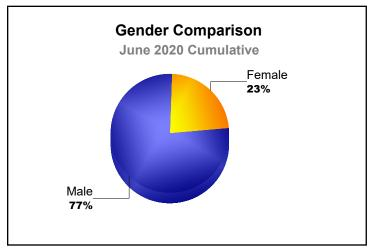
District 322C1 As of June 2020 Cumulative

Year	New Clubs	Dropped Clubs	Gain/ Loss Clubs	New Members	Charter Members	Reinstate Members	Transfer Members	Total Member Added	Total Members Dropped	Gain/ Loss Members
2015-2016	8	-4	4	403	213	38	6	660	-510	150
2016-2017	7	-5	2	373	153	32	2	560	-637	-77
2017-2018	63	0	63	1788	1384	92	1	3265	-486	2779
2018-2019	9	-41	-32	203	232	42	188	665	-2552	-1887
2019-2020	9	-25	-16	186	224	33	5	448	-1369	-921
Average	19	-15	4	591	441	47	40	1120	-1111	9









MBR0065 Page 1 of 1 7/7/2020 3:42:50AM